

Replace-Ware[®] **3334 Series** Blowout Jet Toilet - On Floor Replacement



Blowout Jet Toilet - On Floor Replacement

Blowout Jet Toilet is available for Front Mounting or Rear Mounting on a finished wall. Fixture is designed to replace a variety of existing toilets, including but not limited to the following manufacturers model numbers:

ALUMINUM PLUMBING FIXTURE CORP. (Super Secur): Smithson A-100, Smithson A-117. AMERICAN STANDARD: Neolo 2529, Neolo 2530, Corbo 2516.

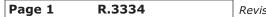
CRANE: Sanwalton 3-480, Sanwalton 3-481. **ELJER:** Newark 111-0505, Newark 111-0515. **KOHLER:** Anglesey K-4486-ET, Anglesey K-4498-ER.

Toilet Bowls are fabricated from 14 gage, type 304 stainless steel and are seamless welded construction. Wall flange is structurally reinforced. Exterior is satin finish, with an integral contoured toilet seat. The inside of the toilet bowl has a matte finish. There are no accessible voids or crevices where contraband can be concealed.

Toilet is blowout jet type with elongated bowl manufactured to ASME A112.19.3 and CSA B45.4 standards. Toilet requires a minimum of 25 PSI flow pressure and uses a minimum water consumption of 1.28 GPF. Trap has a minimum 3-1/2" seal and will pass a 2-1/8" ball. Toilet waste outlet is a gasketed waste.

GUIDE SPECIFICATION

Provide and install Acorn Replace-Ware Blowout Jet Toilet (specify model number and options). Toilet bowl shall be fabricated from 14 gage, type 304 stainless steel. Construction shall be seamless welded and exposed surfaces shall have a satin finish. Toilet shall be concealed blowout jet type with elongated bowl, a self-draining flushing rim and an integral contoured seat. Toilet shall be ASME A112.19.3 and CSA B45.4 compliant. Toilet requires a minimum of 25 PSI flow pressure and uses a minimum water consumption of 1.28 GPF. Toilet trap shall have a minimum 3-1/2" seal that shall pass a 2-1/8" diameter ball and be fully enclosed. No fasteners are provided.



Revised: 03/15/19

Replace-Ware[®]: 3334 Blowout Jet Toilet - On Floor Replacement

WALL THICKNESS AND TYPE (Must Specify)

Thickness: ______ Type: Concrete Block Steel

MODEL NUMBER AND OPTIONS SELECTION:

BASE MODEL NUMBER

□ -3334 Blowout Jet Toilet (Rear Mounted Replacement)
 □ -3335 Blowout Jet Toilet (Front Mounted Replacement)

SUPPLY (Must Specify)

□ -T Top (Exposed)

-W Wall (Concealed)

FIXTURE MOUNTING AND WASTE

🗹 -2 On-Floor, Wall Outlet

FLUSH VALVE GPFs (Must Specify)

-1.28 GPF

-1.6 GPF (Not Available in California)

-3.5 GPF (Not Available in California)

FLUSH VALVE OPTIONS (Must Specify)

REFER TO ACORN DURA-WARE ACCESSORIES FOR FLUSH VALVE COVER #2802, BOX #2803-1 AND PANEL #2898

-EVSFV	Master-Trol [®] Electronic Flush Valve (N/A for
	Top Supply)
🗋 -FV	Flush Valve, Mechanical (N/A for ADA)
-FVBO	Flush Valve by Others
🗋 -FVH	Flush Valve, Hydraulic (N/A for Top Supply)
🛄 -FVL	Flush Valve, Lever Handle (Wall Supply)
-MTPFV	Master-Trol [®] PLUS Electronic Flush Valve (N/A

	for Top Supply)
-MVCFV	Time-Trol [®] Electronic Flush Valve (N/A for Top
	Supply)

Please visit <u>www.acorneng.com</u> for most current specifications.

TOILET SEAT OPTIONS

- □-HPS High Polish Integral Seat
- -HS-OFLC Hinged Seat, Open Front Less Cover
- -HS-OFWC Hinged Seat Open Front with Cover
- -PFS Punched for Seat by Others

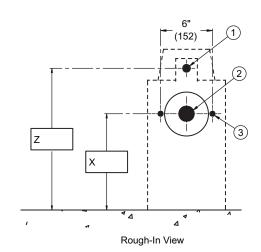
TOILET OPTIONS

- -3395 Anchoring Assembly
 -BL Bedpan Lugs
- -BL Bedgan Lugs
 -CI Cycle Interrupt for Time-Trol Valves
- -CO1 Cleanout w/ O-Ring Connecting to No-Hub 4" (Plain End & Rear Mount Only)
 -CO1-3 Cleanout w/ O-Ring Connecting to No-Hub 3"
- (Plain End & Rear Mount Only, N/A with -WO3B)
- -COH Cleanout Hook Assembly (-PE & Rear Mount Only)
- □ -FT Flood-Trol (N/A w/ Top Supply) □ -FTA Flood-Trol Auto-Reset (N/A w/ Top Supply)
- □ -FTA Flood-Trol Auto-Reset (N/A w/ Top Sup □ -FTE Flood-Trol Electronic
- □ -FVT Flush Thru Wall Connector
- -PC Pinned Cleanout Plug (-PE & Rear Mount Only)
- -PE Plain End Waste (Only w/ Rear Mount)
- -SPS Ligature Resistant Skirt
- -TF Transformer, 120VAC to 24VAC (-MVCFV option)
- -TSC Toilet Shipping Cover
- -TWE Toilet Waste Extension (-PE & Rear Mount Only)
 - Specify Length Beyond Fixture: _____

PRODUCT OPTIONS

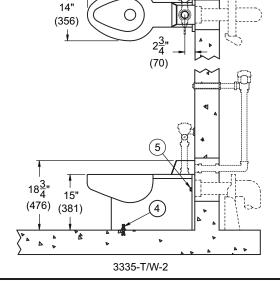
🗖 -ADA	18" Integral Seat Height	
🗋 -BCN	Blind Cap Nuts	
🗋 -CN	(2) Cap Nut (Front Mount Only)	
🗋 -EG	Enviro-Glaze Color Specify:	
	Toilet Interior & Exterior	
-EGE	Enviro-Glaze Color Specify:	
	Toilet Exterior Only	

29" (737)



NOTES:

- 1. Flushing Inlet
- 2. Toilet Waste Outlet
- 3. Gasket Waste Rear Mounting Points
- 4 Floor Fasteners
- 5. Wall Mounting Hardware by Others



M WARNING: Cancer and Reproductive Harm - www.P65Warnings.ca.gov

Important: Installation instructions and current rough-in are furnished with each fixture. Do not rough in without certified dimensions. Dimensions are subject to manufacturer's tolerance of plus or minus 1/4" and change without notice. Acom assumes no responsibility for use of void or superseded data. © Copyright 2009 Acom Engineering Company					
Selection Summary		Approved for Manufacturing			
Model No. & Option	Compa	nyTitle			
Quantity	Signatu	ire Date			
Page 2 R	.3334	Revised: 03/15/19			

Acorn Engineering Company • 15125 Proctor Avenue • P.O. Box 3527 • City of Industry, CA 91744-0527 U.S.A. Tel: (800) 488-8999 • (626) 336-4561 • Fax: (626) 961-2200 • www.acorneng.com • E-mail: info@acorneng.com